


2-way, Characterized Control Valve, Chrome Plated Brass Ball and Nickel Plated Brass Stem







Type overview	
Туре	DN
B218B	20

Technical data

_				
Εı	ıncti	iona	l da	ata

Valve size [mm]	0.75" [20]
Fluid	chilled or hot water, up to 60% glycol
Fluid Temp Range (water)	0250°F [-18120°C]
Body Pressure Rating	600 psi
Close-off pressure Δps	200 psi
Flow characteristic	equal percentage
Pipe connection type	Internal thread
	NPT (female)
Servicing	maintenance-free
Flow Pattern	2-way
Leakage rate	0% for A – AB
Controllable flow range	75°
Cv	7.4
Valve body	Nickel-plated brass body

Materials

Valve body	Nickel-plated brass body		
Stem	nickel-plated brass		
Stem seal	EPDM (lubricated)		
Seat	PTFE		
Characterized disc	TEFZEL®		
O-ring	EPDM (lubricated)		
Ball	chrome plated brass		

Suitable actuators

Non-Spring	IK
	LRB(X)
Spring	TFRB(X)
	LF

Safety notes



• WARNING: This product can expose you to lead which is known to the State of California to cause cancer and reproductive harm. For more information go to www.p65warnings.ca.gov

Product features

Application

This valve is typically used in air handling units on heating or cooling coils, and fan coil unit heating or cooling coils. Some other common applications include Unit Ventilators, VAV box reheat coils and bypass loops. This valve is suitable for use in a hydronic system with variable flow.



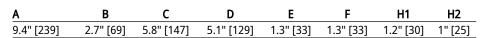
Flow/Mounting details

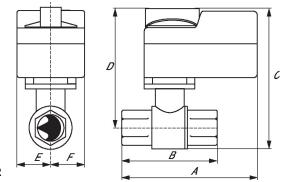
 $A \rightarrow AB 100\%$ $A \rightarrow AB 100\%$ $A \rightarrow AB 100\%$

Two-way valves should be installed with the disc upstream.

Dimensions		
Туре	DN	Weight
B218B	20	0.74 lb [0.33 kg]
	H	D HE HE

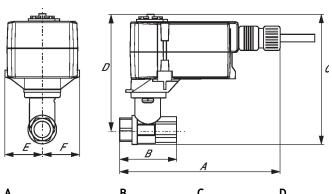
LRB, LRX





TR

Α	В	С	D	E	F
4.0" [102]	2.7" [69]	5.4" [137]	5.1" [129]	1.3" [33]	1.3" [33]



TFRB, TFRX

Α	В	С	D	E	F
7.0" [178]	2.7" [69]	5.5" [139]	4.8" [122]	1.5" [39]	1.5" [39]



